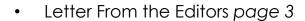




Say hi to to our cover girl, Josefina Montoya on page 6!



- Bits and Pieces page 4
- Scraps of Fabric page 5
- The Month of Montoya page 6
- Wear the Rainbow! Pages 7 to 13
- Quiz page 14
- Color in Poster page 15
- Sleepover Spectacular! pages 16 and 17
- The Saturday/Sunday Style Guide page 18 and 19
- Next Issue page 20



March/April 2013

Meet a Reader: Rosalyn

Each month, we ask our readers to answer a set of questions for the chance to be featured in the upcoming issue. This month's winner is Jess and her doll, Rosalyn!

DM: What is your favorite spring animal?

R: Deer

DM: What is your favorite thing to do on a rainy afternoon?

R: I like to blog and watch movies with my friends.

DM: What is your favorite type of cupcake?

R: Chocolate frosting on white batter

DM: Where would you want to go on vacation?

R: Australia

DM: What is your dream job?

R: To be a spy

Letter from the EditorS

Dear Readers,

Spring is so much fun, wouldn't you agree? Warmer weather, cute clothes, and the beautiful flowers growing outside are all perks of spring! We're welcoming March and April this month by wearing bright clothes {pg. 8} and oohing and ahhing over the adorable baby animals! {Want to see which one you are? See pg. 15} Finally, we are so happy to celebrate our cover girl, Josefina, and her birthday this upcoming Wednesday, March 6th. Have a happy start to your spring!



Bella and IUIU

Not really, but I do like that I can wear cute raincoats!


-Lulu, Co-Editor-in-Chief

Yep! I like a good rainy day every once in a while. :) -Bella, Co-Editor-in-Chief


NEXT MONTH'S QUESTION: What do you like most about summer vacation? To respond, leave your answer on our blogs!

BITS & PIECES

March is coming in like a lion and out like a lamb at Doll Mag!







New Releases from American Girl!

Earlier in February, American Girl released their summer line. Included were a limited edition bed and pajamas for Molly, a calf and work dress for Caroline, and new outfits and accessories for MyAG, Bitty Twins, and Bitty Baby! What we're most excited about are the new mysteries, pictured above.



DOLL OF THE DAY

Our friends at Doll Diaries have started a new series called Doll of the Day! Each day, they will feature a different doll {like Ruthie, above} and talk about her distinctive features, as well as provide some printables.

Happy Birthday!

Josefina isn't the only one celebrating a birthday this month. Check out these other dolls too!

Molly: April 22

Rebecca: April 4

addy: April 9

Marie-Grace:

March 3

Felicity: April 21



SCRAPS OF FABRIC

Have leftover pieces of fabric from past projects? Don't throw them away! Instead, update your doll's wardrobe with these three speedy crafts.



1. HEADBAND

To make a headband, cut out a piece of fabric that is twice the desired width. Fold the fabric over and tie beneath your doll's hair.



Braid your dolls hair, but with an added twist. Start by tying a knot of fabric around a small piece of hair. Braid regularly, and pin the braid back when finished.



3. NEW T-SHIRT

Have a blank white tee? Change the look of it daily by cutting out new shapes with felt and fabric. Here, we made two springy flowers. Attach your design with double-sided tape, so you can change it whenever you want!



IT'S THE MONTH OF

Montoya!

It's a big month for this hopeful and caring birthday girl! Josefina Montoya is celebrating her birthday this year on Tuesday, March 19th. She is also busy baking and hanging out with her sisters at their family ranch. We got to sit down and interview her for this issue of Doll Mag...

PM: How are you celebrating your birthday this year?

I' I'm having a *fiesta* with my sisters, Papa, and extended family! I can't wait to have some of my aunt's delicious sweets and to spend time with my sisters.

OM: What are you excited about this spring?

M: I'm excited to spend more time outside, and for the ranch to be bustling! I love when things are lively and growing.

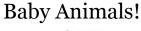
DM: What is your favorite animal on the ranch?

M: I love all the animals, but I have a soft spot for my baby goat, Sombrita. She is so sweet!

DM: What is your favorite thing to bake?

M: Bizcochitos, which are sugar cookies made for celebrations. I also really like making hot cocoa, though that's a special treat as well – the chocolate comes from Mexico City!







Her Doll!



Her Family!

Baking!









BLUe

Bold skinny jeans are on the rise this spring. Look for bright neons, like this blue, or colorful patterned denim.

Skinny Jeans Liberty Jane Clothing









- your bed spread is...
- A) Cheetah print
- A cute graphic design B)
- Covered in a gingham or floral pattern
- ever spring break you can't wait to...
- Go to an amusement park or other fun attraction with your family
- Play with your friends in the park B)
- Go to that new rom-com you've been waiting to see
- your family's getting a pet! you want...
- 'A hamster'
- A dog B)
- A kitten
- you just got a new sweater as a present, it is...
- Bright purple with yellow buttons
- A rosy red with turquoise flowers at the neckline B)
- A pretty pastel pink with a floral pattern
- your favorite flower is a...
- A) Happy sunflower
- Simple, but fun tulip
- An elegant and lovely rose









You're a fun-loving chick!



Have an American Girl tacular Here's some ideas for an AG-themed sleepover party for you and your dolls! Invites



Decorations

Your party should be set up in a large room, like a basement or living room with food in a separate area, if you want. Try these fun decorations for added party cheer!

- Hang large paper stars from the ceiling.
- Create a pom-pom garland and hang across the wall.
- Add a fun sign near the doorway!

To start your sleepover fun, make and

- Start by cutting out a sleeping bag
- Now cut out a large beige-colored circle, draw a face on it, and cut out two smaller beige circles.
- Next add some string to the circle for hair, and glue it to the top of your sleeping bag.
- Glue the small circles to the sleeping bags for hands.
- Write the information on the back!

Snacks

A sleepover is never complete without snacks! Try these yummy ideas...

- Drizzle kettle corn with dark and white chocolate.
- Make chocolate covered pretzel sticks with red and pink sprinkles to top it off!
- Cut out star shapes in watermelon, cantaloupe, and pineapple, and arrange for a fruit platter.
- Create rice krispie treats in the shapes of stars! Attach to lollipop/ cake pop sticks for easy eating.



Entertainment

All sleepovers need fun games to play, and movies to watch! For movies we recommend trying an American Girl one, (our favorites are Chrissa and Kit!) or a fun animated comedy!

Games really complete the fun, so you need to have the best! Try some of

A fun board game

these...

- A new, energetic dance or karaoke video game
- Musical Chairs, (make sure to play your favorite songs!)
- Or a classic pillow fight!
- You can always try out some fun new hairstyles on your dolls, too!

Crafts

Making crafts is a staple at most sleepovers. Use these ideas or create some of your own...

- Create friendship bracelets for you and your dolls! Even better? Make them edible by making bracelets out of things like popcorn and candy.
- Make a blanket for your dolls! You will need two contrasting pieces of felt or fleece. Snip the sides of the pieces of felt and then tie them together.

Breakfast

Use these tips so that you have some yummy breakfast ready for your guests when they wake up!

- Make sure everyone has something they like! It's never fun to have to feel left out.
- As a main dish, we suggest pancakes, waffles, or eggs. With the waffles or pancakes guests can choose whatever they want to have on them!
- For some side dishes try some hash browns, mini muffins, or fruit like blueberries, strawberries, or oranges.
- Another fun breakfast treat is a yogurt parfait! Guests can add fruit, granola, or even chocolate chips!



SUNDE

LİVE in cozy SWEGTERS. On a brisk spring morning, reach for coz





A basic pair of skinnies or a flattering bootcut will never fail you. Stock up on two or three pairs in different rinses!

City Lights Outfit by L'Atelier de Sitara

HEGDBONDS are for LOZY DOYS

When you don't want to style your hair, slip on headband instead! You can find headbands for all fac types, and be sure to look for one with special detail like alitte

Glitter Headband by Lizzie Bee Desig





Look for Big GCCENTS.

We love this gold, glittery star on the front of the sweater. When shopping for clothing, try finding sweaters and shirts with a large focal point. Gold Star Outfit by 123 Mulberry St

avorite capris. Janie Jumps Vour J

> or spring. If you like one with a pattern, make sure to pair it with a neutral or a smaller, contrasting pattern on top.



Pick COSUCIL DRESSES.

When hanging out with friends on the weekend, a casual knee-length dress is a good choice. You can move around in it and lood!

There's no better wardrobe staple than a good graphic tee. Black and turquoise is such a sharp color combo! Other combinations we love? Pink and green and navy and purple. Love LJ T-shirt by Liberty Jane Clothing



In the May/June issue of

Doll Mag...

BEST FRIENDS FOREVER

Celebrate Best Friends Day with our fun ideas!





Little Miss Groovy

Julie Albright has quite the summer ahead!



BON Voyage!

What you'll need to wear for camp, vacations, and just hanging out.



Blogging Girls

Need some summer sites to browse? Check back to find our picks for the best doll websites and blogs!